

Three-Piece Diverter Ball Valve Sizes 1/4" ~ 2"

The SVF Series D8/T7, three piece diverter valve represents the next generation in design and performance. This process quality, high-performance ball valve has been engineered and manufactured to meet all of the industry standards for quality and performance.

SERIES D8/T7 DESIGN FEATURES

- Available in a variety of flow patterns
- ✓ Self-relieving seats that reduce operating torque and improve seat life
- ✓ Encapsulated body seals to facilitate welding without disassembly (D8 Only)
- Live-loaded stem seal ensures seal-tight pressure containment even under thermal cycling
- √ Three-piece "swing out" design offers easy. access for in-line maintenance
- √ ISO 5211 mounting pad for easy actuation.
- √ Standard seat material on D8 Series is TFM1600 TM
- ✓ Blowout proof stem adds safety & reliability
- ✓ Full range of options to suit specific requirements.

MATERIALS OF CONSTRUCTION

ITEM	DESCRIPTION	MATERIALS SPECIFICATIONS
1	Body	316 Stainless Steel (ASTM A351 - CF8M) Carbon Steel (ASTM A216 - WCB)
2	End Connector	316L Stainless Steel (ASTM A351 - CF3M) Carbon Steel (ASTM A216 - WCB)
3 3A	Ball (S1 = 90°) Ball (S2 = 180°)	316 Stainless Steel (ASTM A351 - CF8M)
4	Stem	316 Stainless Steel (ASTM A276) Stainless Steel 17-4pH (ASTM A456 - 630)
5	Seat (Series D8)	TFM1600™, Delrin®, UHMWPE, PEEK, SupraLon®
5A	Seat (Series T7)	TFM1600™, SupraLon® (1-piece Seat/ Seal) No other seat material available for Series T7
6	Body Seal (D8)	PTFE, Buna "N", GRAFOIL®, UHMWPE, Viton®, EPDM, SupraLon®
6A	Body Seal (T7)	PTFE, GRAFOIL®, SupraLon®



The Series D8/T7 Ball Valve is available with additional options. Contact SVF for more information.

SPECIFICATION STANDARDS OF COMPLIANCE

SVF Series D8/T7 Ball Valves are available in designs that meet the following Industry Standards:

- ANSI
- NACE
- DIN

- ASME
- ISO

- API
- ASTM
- MSS

Contact SVF for specific applications

What do you need today?™







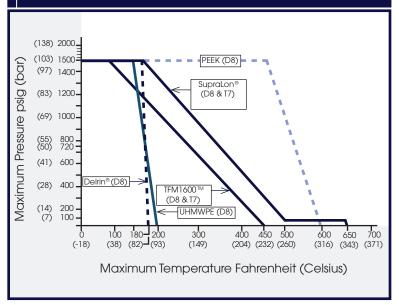


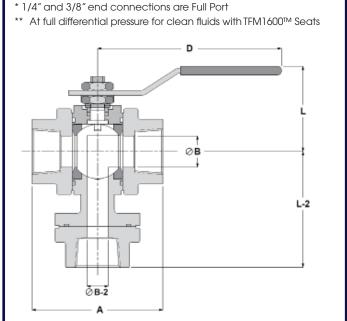
Three-Piece Diverter Ball Valve Sizes 1/4" ~ 2"

DIMENSIONS, WEIGHT, CV, TORQUE

Size	P	4	E	3	В	-2	[L-	-2	We	ight	\sim	Torqu	ıe**
SIZE	in.	mm	in.	mm	in.	mm	in.	mm	in.	mm	in.	mm	lbs	kg	Cv	in-lbf	Nm
1/4″*	2.60	66	0.41	10	0.38	10	5	127	1.8	46	2.75	70	2	0.9	3	45	5
3/8″*	2.60	66	0.41	10	0.38	10	5	127	1.8	46	2.75	70	2	0.9	3	45	5
1/2″	2.60	66	0.41	10	0.38	10	5	127	1.8	46	2.75	70	2	0.9	5	45	5
3/4″	2.81	71	0.56	14	0.47	12	5	127	1.9	48	2.75	70	2	0.9	5	45	5
1"	3.70	94	0.81	21	0.63	16	6	152	2.4	61	3.45	88	4	1.8	10	100	11
1-1/2"	4.57	116	1.25	32	1.05	27	7	178	3.2	81	4.27	109	7	3.2	27	280	32
2″	5.04	128	1.50	38	1.38	35	7	178	3.3	84	4.50	114	11	5.0	36	360	41

D8/T7 - PRESSURE/TEMPERATURE CHART





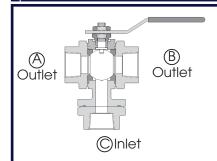
HOW TO ORDER SERIES D8/T7 BALL VALVES

Please refer to the last page for our comprehensive How to Order Guide for Series D8/T7 Ball Valves.



Three-Piece Diverter Ball Valve Sizes 1/4" ~ 2"

D8 DIVERTER VALVE FLOW PATHS

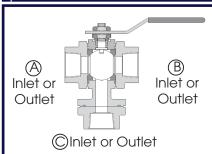


The D8 Diverter Valve consists of a two-piece seat and body seal with the inlet at Port C.

Flow Paths are:

- Inlet Port () to Outlet Port ()
- Inlet Port () to Outlet Port ()

T7 THREE-WAY VALVE FLOW PATHS



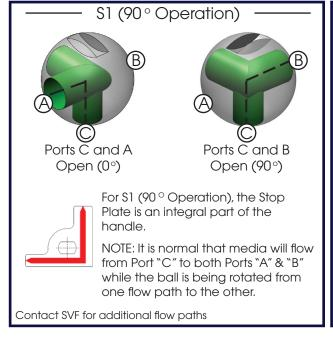
The T7 Three-Way Valve consists of a one-piece seat and body seal, allowing the inlet to be at any one of the ports A, B, or C.

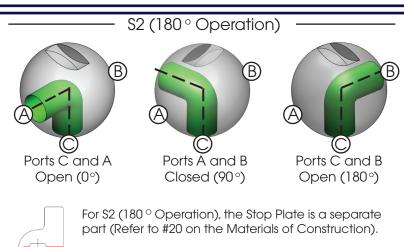
Flow Paths are:

- Inlet Port (A) to Outlet Port (C)
- Inlet Port (B) to Outlet Port (Q

OPERATION

The D8 Diverter Valve or T7 Three-Way Valve can be supplied with either 90° operation (S1 ball) or 180° operation (S2 ball).





NOTE: Media flow will not occur when the handle is in-line (parallel) with the body of the valve. This is the CLOSED/SHUT-OFF position (Refer to D8/T7 IOM).



Three-Piece Diverter Ball Valve Sizes 1/4" ~ 2"

---Ordering Code Sequence (Columns 1 thru 11)

1	2	3	4	5	6
SERIES	BODY	ENDS	BALL	STEM	Seat Material
D800 =	4 = Carbon Steel	4 = Carbon Steel	6 = 316 Stainless Steel	6 = 316 Stainless Steel	A = TFM1600™
	ASTM A216 WCB	ASTM A216 WCB	ASTM A351 CF8M	ASTM A276-316	D = Delrin**
	6 = 316 Stainless Steel	6 = 316L Stainless Steel	6 = 316 Stainless Steel	M = Stainless Steel	U = UHMWPE
	ASTM A351 CF8M	ASTM A351 CF3M	ASTM A351 CF8M	17-4 pH	K = PEEK
				ASTM A564 630	(Requires 17-4
					Stem - Code M)
					S = SupraLon

7	8	9	10	11
BODY SEAL	END CONNECTIONS	VALVE SIZE	OPTIONS*	SPECIAL SERVICES*
T = PTFE	SE0 = Screwed Ends	002 = 1/4"	00 = None	00 = None
	(FNPT)	(Full Port)	S1 = 3-Way Ball, 90°, "LL" Port	XC = Oxygen Cleaned
B = Buna "N"			S2 = 3-Way Ball, 180°, "L" Port	SF = Degreased
	SW0 = Socket Weld Ends	003 = 3/8"	AU = S1 Ball & Locking Device	(Silicone Free)
G = GRAFOIL		(Full Port)	AV = S1 Ball & Oval Handle	HC = High Cycle Stem Kit
	BW0 = Butt Weld Ends		AW = S1 Ball &	
U = UHMWPE	Schedule 40 wall (Standard)	005 = 1/2"	ISO Cast Stem Extension	
			AZ = S2 Ball & Locking Device	
V = Viton	Butt Weld Ends:	007 = 3/4"	A3 = S1 Ball & Oval Handle	
	BWA = Schedule 5		A4 = S2 Ball &	
E = EPDM	BWB = Schedule 10	010 = 1"	ISO Cast Stem Extension	
			JZ = S1 Ball, Locking Device &	
S = SupraLon		015 = 1-1/2"	ISO Cast Stem Extension	
			J8 = S1 Ball, Locking Device &	
		020 = 2"	Oval Handle	
			KA = S2 Ball, Locking Device	
			& ISO Cast Stem Extension	
			KF = S2 Ball, Locking Device	
			& Oval Handle	
	1			

 Order Example: (D8006666ATSE0010S100) The Part Number will contain 20 digits.

 Ordering Code Sequence >>
 1
 2
 3
 4
 5
 6
 7
 8
 9
 10
 11

 Sample Part Number >>
 D800
 6
 6
 6
 A
 T
 SE0
 010
 S1
 00

^{*} Not all Options or Special Services available on all ball valves. Consult SVF for additional information.

^{**} Delrin seats <u>cannot</u> be used for Oxygen service.

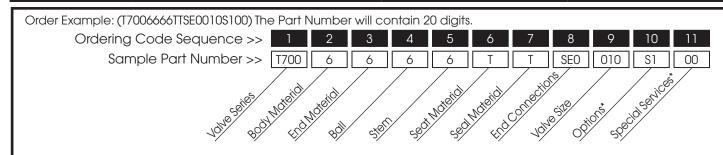


Three-Piece Diverter Ball Valve Sizes 1/4" ~ 2"

—Ordering Code Sequence (Columns 1 thru 11)

1	2	3	4	5	6
SERIES	BODY	ENDS	BALL	STEM	SEAT MATERIAL
T700 =	4 = Carbon Steel	4 = Carbon Steel	6 = 316 Stainless Steel	6 = 316 Stainless Steel	T = PTFE**
	ASTM A216 WCB	ASTM A216 WCB	ASTM A351 CF8M	ASTM A276-316	N = NRG**
	6 = 316 Stainless Steel	6 = 316L Stainless Steel			A = TFM1600™
	ASTM A351 CF8M	ASTM A351 CF3M			S = SupraLon

7	8	9	10	11
BODY SEAL	END CONNECTIONS	VALVE SIZE	OPTIONS*	SPECIAL SERVICES*
T = PTFE**	SE0 = Screwed Ends	002 = 1/4"	00 = None	00 = None
	(FNPT)	(Full Port)	S1 = 3-Way Ball, 90°, "LL" Port	XC = Oxygen Cleaned
N = NRG**			S2 = 3-Way Ball, 180°, "L" Port	SF = Degreased
	SW0 = Socket Weld Ends	003 = 3/8"	AU = S1 Ball & Locking Device	(Silicone Free)
$A = TFM1600^{TM}$		(Full Port)	AV = \$1 Ball & Oval Handle	HC = High Cycle Stem Kit
	BW0 = Butt Weld Ends		AW = S1 Ball &	
S = SupraLon	Schedule 40 wall (Standard)	005 = 1/2"	ISO Cast Stem Extension	
			AZ = S2 Ball & Locking Device	
	Butt Weld Ends:	007 = 3/4"	A3 = S1 Ball & Oval Handle	
	BWA = Schedule 5		A4 = S2 Ball &	
	BWB = Schedule 10	010 = 1"	ISO Cast Stem Extension	
			JZ = S1 Ball, Locking Device &	
		015 = 1-1/2"	ISO Cast Stem Extension	
			J8 = S1 Ball, Locking Device &	
		020 = 2"	Oval Handle	
			J9 = S2 Ball, Locking Device	
			& ISO Cast Stem Extension	
			KE = S2 Ball, Locking Device	
			& Oval Handle	
	1			



^{*} Not all Options or Special Services available on all ball valves. Consult SVF for additional information.

^{**} PTFE & NRG "1 Piece Seat & Seal" are the only materials available for "T7" Valve Series.